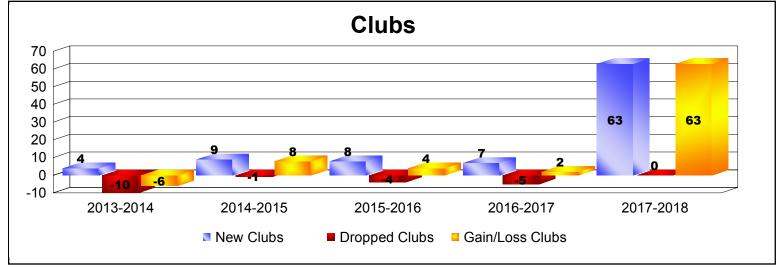
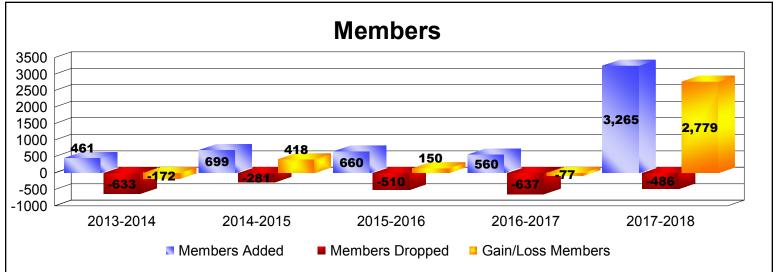
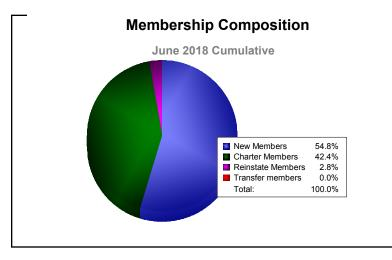
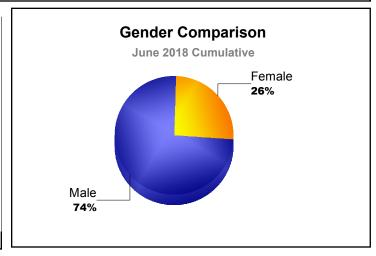
District 322C1 As of June 2018 Cumulative

Year	New Clubs	Dropped Clubs	Gain/ Loss Clubs	New Members	Charter Members	Reinstate Members	Transfer Members	Total Member Added	Total Members Dropped	Gain/ Loss Members
2013-2014	4	-10	-6	276	118	59	8	461	-633	-172
2014-2015	9	-1	8	384	240	66	9	699	-281	418
2015-2016	8	-4	4	403	213	38	6	660	-510	150
2016-2017	7	-5	2	373	153	32	2	560	-637	-77
2017-2018	63	0	63	1788	1384	92	1	3265	-486	2779
Average	18	-4	14	645	422	57	5	1129	-509	620









MBR0065 Page 1 of 1 8/27/2018 9:23:25AM